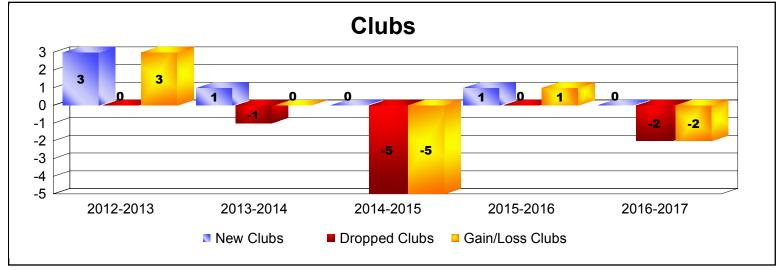
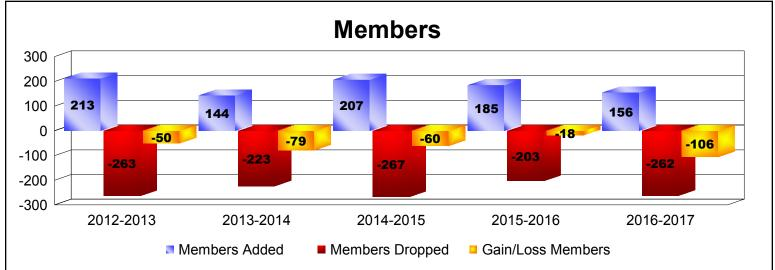
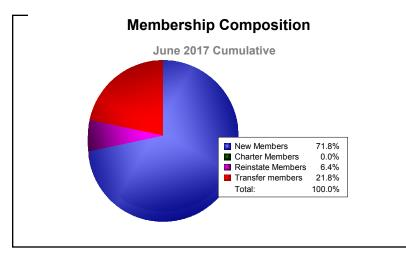
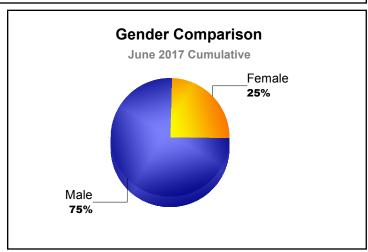
District 108IA2 As of June 2017 Cumulative

Year	New Clubs	Dropped Clubs	Gain/ Loss Clubs	New Members	Charter Members	Reinstate Members	Transfer Members	Total Member Added	Total Members Dropped	Gain/ Loss Members
2012-2013	3	0	3	128	69	8	8	213	-263	-50
2013-2014	1	-1	0	102	20	4	18	144	-223	-79
2014-2015	0	-5	-5	109	0	2	96	207	-267	-60
2015-2016	1	0	1	111	30	4	40	185	-203	-18
2016-2017	0	-2	-2	112	0	10	34	156	-262	-106
Average	1	-2	-1	112	24	6	39	181	-244	-63









MBR0065 Page 1 of 1 7/21/2017 12:49:33PM